LIBERTY PREPARATORY SCHOOL



Soaring to SUCCESS



Message from the Ohio Department of Education, Office of Ohio School Sponsorship

Ohio Revised Code (ORC)3314.03(D)(2) specifies that the sponsor of school must "monitor and evaluate the academic and fiscal performance and the organization and operation of the community school on at least an annual basis."

All Ohio community school sponsors must evaluate each school and submit a written report of school academic, financial, organizational performance, and legal compliance to the Ohio Department of Education and make the report available to the parents of students enrolled in the community school. The Ohio Department of Education, Office of Ohio School Sponsorship evaluates its sponsored schools on the performance of Ohio School Report Card indicators and on performance measures as listed in the school's community school Contract.

The Office of Ohio School Sponsorship monitors the performance of its sponsored community schools through attendance at governing board meetings, on-site visits and through review of compliance surveys, monthly financial reports, and other reports related to the school's academic, financial and operational performance to ensure compliance with rule and law.

Mission Statement

Liberty Preparatory school is dedicated to offering students of Wayne county and surrounding communities an individualized education option. Liberty Prep encourages a positive environment that allows students the opportunity to achieve their graduation goals and instill a sense of accomplishment that will allow them to succeed during their educational years as well as find success into adulthood.

Administrator Jenna Parnell

Liberty Preparatory School 243 N Milton Road Smithville, Ohio 44677

School Board

Misty Hanson Board President **Cameron C. Maneese Board Member**

Board Member

Matt Brown Board Vice President

Helen Bartashus Board Member

Financial

Statement

Sandy Hadsell Board Treasurer

Justin Chenevey

FTE:
Total Operating Re
Total Operating Ex
Total Federal Grar
Total Assets:
Total Liabilities:
Dresentation Evolution CAC

Presentation Excludes GAS









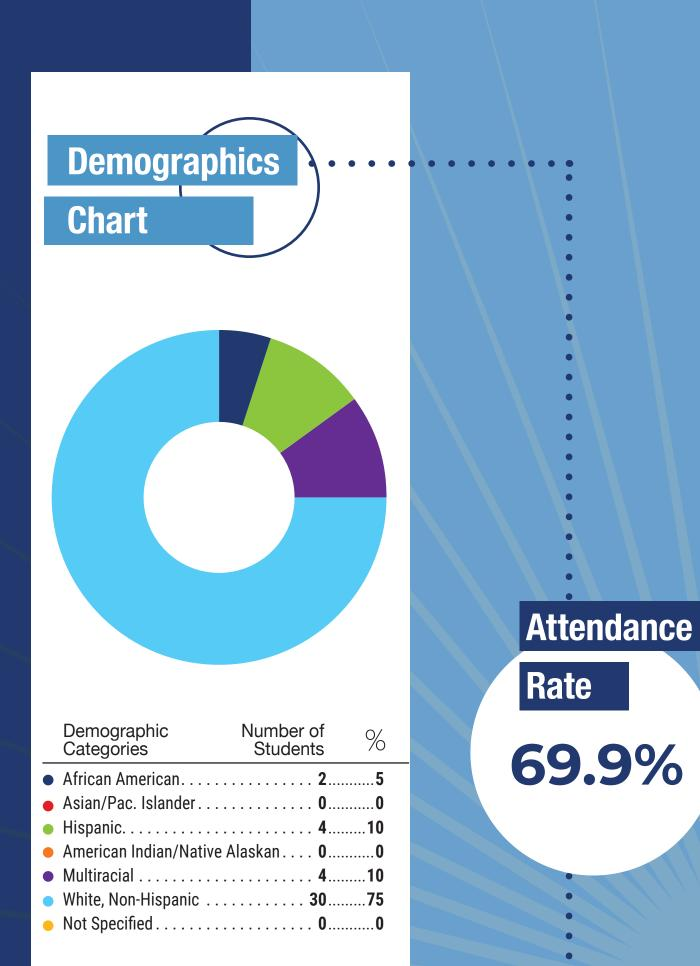




	53.18
Revenues:	\$728,891.23
Expenditures:	•
rants:	•
	•
5	• •
GASB 68	• •
	warmatel Demante IImaa

Amounts Obtained From June 30, 2023 Board Financial Reports- Unaudited





School Highlights

Liberty Prep forges positive community partnerships to create strong relationships, foster real-life work experiences, and provide additional wraparound services for students and families.

Liberty is dedicated to each and every one of our students. We are especially proud of our graduates. They worked hard to "Soar to Success."



















By 05/01/2025, the school will improve the performance of all students by increasing to 100% graduation, as measured by the State Report Card -Graduation Rate.

State Report Card



Liberty Preparatory School School at a glance 🗸



2022 - 2023 Report Card for **Liberty Preparatory School**

measures and four components.

Achievement Component

The Achievement component, previously called the High School Test Passage Rate component, represents the number of students who meet applicable criteria on assessments that are required for graduation.

Progress

The Progress component looks closely at the growth all students are making during the school year




Exceeds Standards

Gap Closing

This component shows how well schools are improving or meeting the performance expectations for all students in English language arts, math, graduation, and English language proficiency.





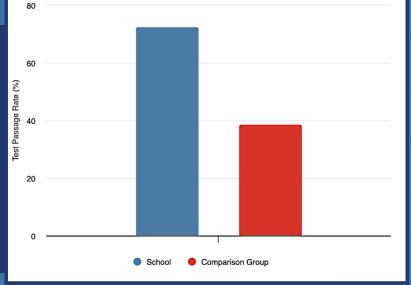


Academic **Testing**

The High School Test Passage Rate measure represents the number of students who meet applicable criteria on assessments that are required for graduation.

Students Meeting Applicable Criteria on Tests





Schools that receive the dropout prevention and recovery report card receive ratings for up to eight

Graduation Rate

The Graduation Rate component looks at the percent of students who are successfully finishing high school with a diploma in four, five, six, seven o eight years.

Graduation Rates

A Graduation rate is not calculated if there are not at least 10 students in the graduating class

48.4% of students graduated in 4 years 71.4% of students graduated in 5 years 58.3% of students graduated in 6 years 56.7% of students graduated in 7 years 62.9% of students graduated in 8 years 59.9% is the weighted average of all graduation rate











Ξ



243 N Milton Road Smithville, Ohio 44677 330-669-0055

libertypreparatoryschool.weebly.com

1 Liberty Prep School

.